Totals

## 2010-2011 GMT Reports for District (or Undistricted) District 108IA3

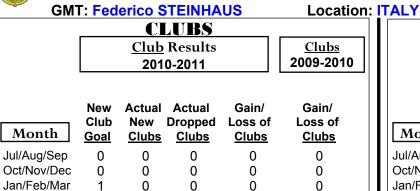
Totals

0

Jul/Aug/Sep


Current Year

-10 -20



0

# Club Results 2010-2011 Goal, New, Dropped, Gain/Loss 1 0.8 0.6 0.4 0.2 0 Jul/Aug/Sep Oct/Nov/Dec Jan/Feb/Mar Goal Actual Dropped Gain Loss



## YTD Status Quo Clubs 2010-2011

Status Quo Clubs Compared to Status Quo Members

6
4
2
0
-2
-4
-6

Jul/Aug/Sep Oct/Nov/Dec Jan/Feb/Mar

Status Quo Clubs Total Status Quo Members

### MEMBERSHIP **Membership** Results <u>Membership</u> 2010-2011 2009-2010 Gain/ Net **Actual** Actual Gain/ Memb New Dropped Loss of Loss of Month **Memb** Goal Memb Memb Memb Jul/Aug/Sep -6 -3 0 33 -39 Oct/Nov/Dec -20 10 26 -46 -5 Jan/Feb/Mar 20 56 -18 38 38

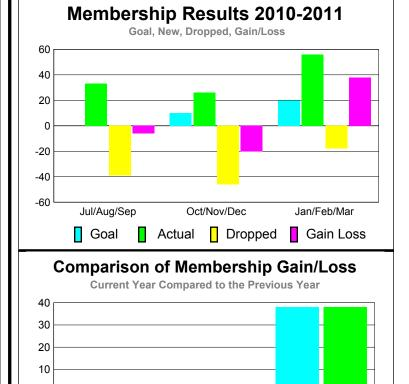
-103

115

GMT CA: 4

12

30



# **Gender Comparison 2010-2011**

Oct/Nov/Dec

Jan/Feb/Mar

Previous Year

